#### Course Title: Religious Facilities Needs Analysis & Programming

Course Number: MSP1906

Company Name: Turner Duran Architects

Speaker Name:

#### Greg Turner, AIA, LEED AP, MBA, APF

Presentation Date: May 16, 2019

Provider:

#### CONFERENCE FOR CATHOLIC FACILITY MANAGEMENT

Provider Number: **G460** 





Turner Duran architects



Credit(s) earned on completion of this course will be reported to The American Institute of Architects ("AIA") Continuing Education System ("CES") for AIA members. Certificates of Completion for both AIA members and non-AIA members will be available upon request. This course is registered with the AIA CES for continuing professional education. As such, it does not include content that may be deemed or construed to be an approval or endorsement by the AIA of any material of construction or any method or manner of handling, using, distributing, or dealing in any material or product.

Questions related to specific materials, methods, and services will be addressed at the conclusion of this presentation.

### **COPYRIGHT MATERIALS**



This presentation is protected by U.S. and International Copyright Laws. Reproduction, distribution, display and use of the presentation without written permission of the speaker(s) and provider is prohibited.





© Turner Duran Architects, LP 2019

© Conference for Catholic Facility Management ("CCFM") 2019



#### **COURSE DESCRIPTION**

As the key initial step in long term facilities planning for parishes and Religious Institutions, the needs analysis process and its corollary, program definition, require a well-organized effort. This course describes the "how-to" for doing so.



At the end of this course, participants will be able to:

1. ....know how to develop a step-by-step approach for effectively working with parishes and Religious Institutions, and their planning committees, in order to obtain pertinent data that will help them assess long term facilities needs and compose programs to meet those needs, using examples and case studies



At the end of this course, participants will be able to:

2. ...develop a strategy for engaging the client at all levels in effective meetings through work plans, which spell out task objectives, necessary preparation, required participants and deliverables for each meeting, using examples and case studies.



At the end of this course, participants will be able to:

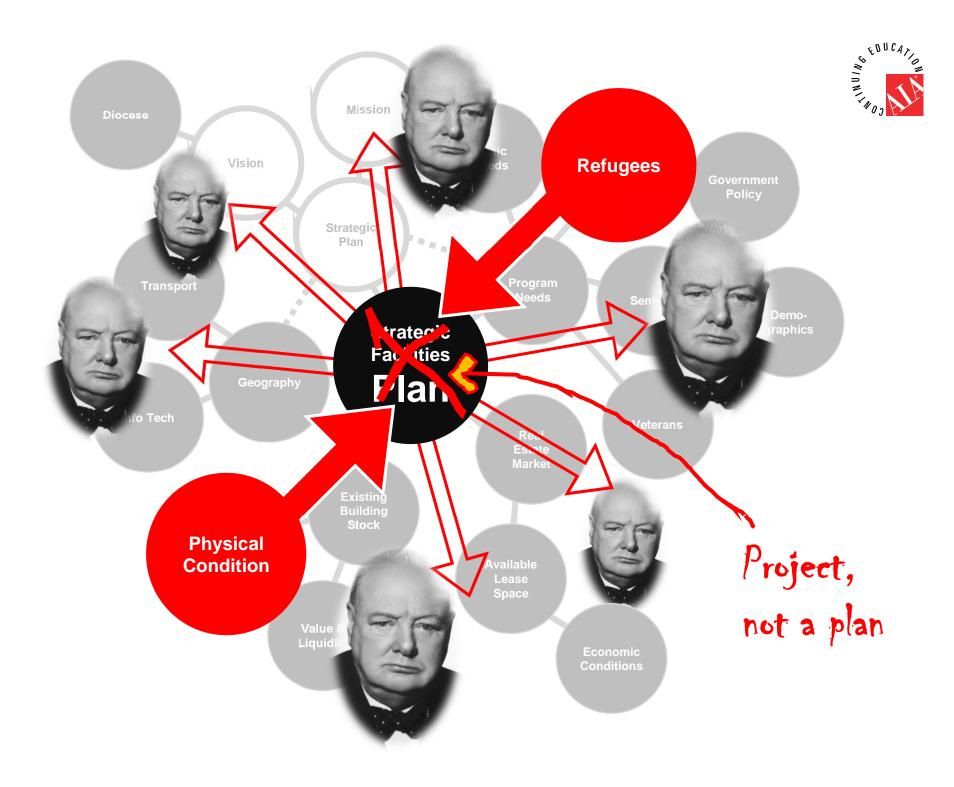
3. ...develop and select means for involving congregation membership in data input and opinion research, which will result in effective goals and needs statements to underlie program development, using examples and case studies.



At the end of this course, participants will be able to:

4. ....have knowledge of methods for conveying program information that is time-effective to produce, and visually appealing, to aid comprehension; also, methods for presentation of such data in order to facilitate client buy-in and decision-making, using examples and case studies.

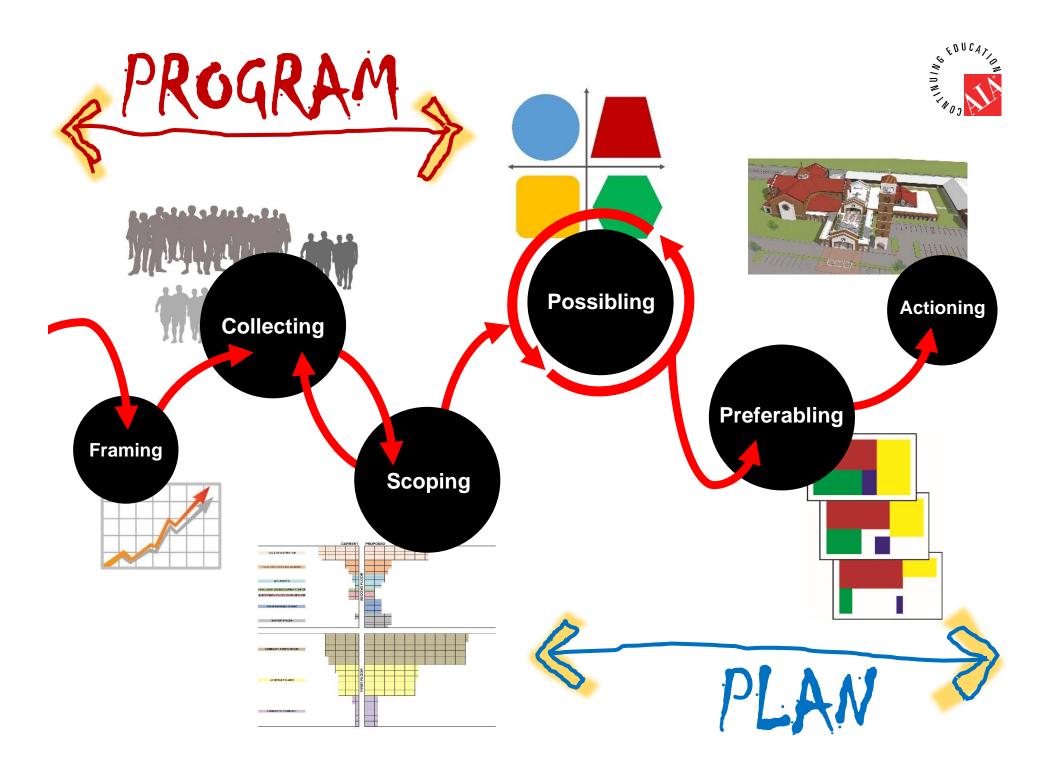


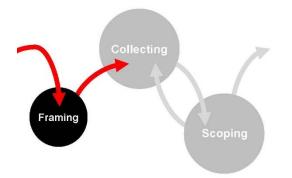




# **Strategic Facilities Plan**

- Scope of facilities necessary to enable organization's mission, vision and goals **PROGRAM**
- Action required to obtain facilities in terms of quantities and qualities, and time





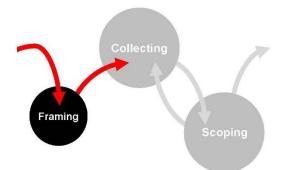
### Framing: Strategic Data Inventory



- Review Strategic Goals 2018-2020: what "facilities implications" are embedded in each goal?
  - $\circ\,$  What kinds of services does CC need to provide?
  - Where do services need to be located in order to serve?
  - What kinds of CC program facilities are needed for these services to be delivered effectively, and where?
  - What kinds of CC support facilities (i.e., administrative) are needed, and where?

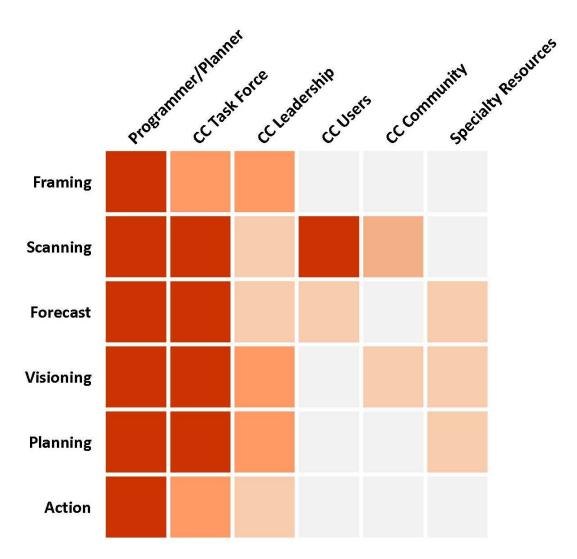
#### Keep at a high level



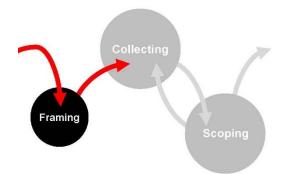


### Framing: Roles & Responsibilities







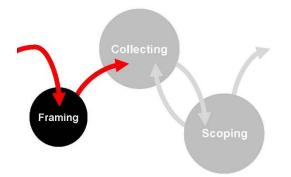


#### Framing: Work Plan



| TASK  | PARTICIPANTS | DATE  |  |  |
|---|--------------|---|--|--|
| FRAMING:  | GUMC         | November 12, 2018                                 |  |  |
| <ul> <li>Review &amp; confirm process, deliverables &amp; schedule</li> <li>Confirm stakeholders</li> <li>Inventory strategic information</li> <li>Gather existing buildings information</li> </ul> | TDA          |   |  |  |
| <ul> <li>Field trip: White Rock UMC</li> </ul>  | GUMC & TDA   | Wk of November 12                                 |  |  |
| <ul> <li><u>COMMUNITY</u></li> <li>Prepare &amp; review congregation survey and user group surveys</li> <li>Confirm GUMC decision-making process</li> </ul>   | TDA          | Wk of November 19                                 |  |  |
| <ul> <li>User group surveys distributed</li> </ul>  | TDA          | November 27                                       |  |  |
| <ul> <li>Town Hall meeting and congregation survey</li> </ul>   | TDA & GUMC   | December 2  |  |  |
| <ul> <li>All surveys (congregation &amp; user groups) answered<br/>and submitted to TDA</li> </ul>  | GUMC         | December 7  |  |  |
| <ul> <li>Preliminary assessment of facilities</li> </ul>  | TDA          | Prior to December 21                              |  |  |
| <ul> <li>FORECAST</li> <li>Follow up meetings with user groups</li> <li>Review Draft of Facility Needs Forecast (Program Statement)</li> </ul>  | TDA<br>GUMC  | <del>Wk of December 10</del><br>Wk of February 11 |  |  |
| ● Approve Final Facility Needs Program Statement  | GUMC         | <del>December 21</del><br>February 19             |  |  |





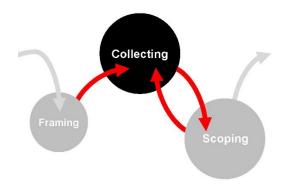
### Framing: Deliverables



• Context Statement:

- Goals
- Challenges
- Issues
- Time horizon
- Participants





### Collecting



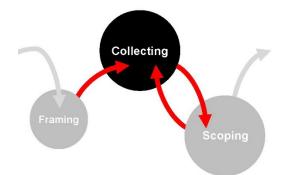
# Current Assessment: What kinds of facilities do we have now?

- What could change in what we do that could impact our facilities?
- o What would these impacts look like?

# • Needs & Wants Input:

- o Leadership
- o Community
- o Users & Ministries





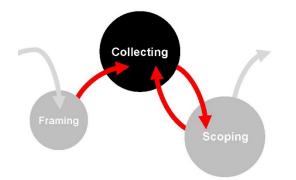
### **Collecting:** Leadership







| Need         | City Denvelotion         | School District     | Estimated                  | Number of         | Device in comme |
|--------------|--------------------------|---------------------|----------------------------|-------------------|-----------------|
| Year<br>2000 | City Population<br>2,324 | Population<br>7,159 | Catholic Households<br>597 | Parish Households | Parish Income   |
| 2000         |                          |                     | 626                        |                   |                 |
|              | 2,475                    | 7,517               |                            |                   |                 |
| 2002         | 2,626                    | 7,893               | 658                        |                   |                 |
| 2003         | 2,777                    | 8,288               | 691                        |                   |                 |
| 2004         | 2,928                    | 8,702               | 725                        |                   |                 |
| 2005         | 3,080                    | 9,137               | 761                        |                   |                 |
| 2006         | 3,231                    | 9,594               | 800                        |                   |                 |
| 2007         | 3,382                    | 10,074              | 839                        |                   |                 |
| 2008         | 3,533                    | 10,578              | 881                        |                   |                 |
| 2009         | 3,684                    | 11,106              | 926                        |                   |                 |
| 2010         | 3,835                    | 11,662              | 972                        |                   |                 |
| 2011         | 4,223                    | 12,245              | 1,020                      |                   |                 |
| 2012         | 4,612                    | 12,857              | 1,071                      |                   |                 |
| 2013         | 5,000                    | 13,500              | 1,125                      | 450               | \$514,009       |
| 2014*        |                          | 14,175              | 1,181                      | 473               | \$539,709       |
| 2015*        |                          | 14,884              | 1,240                      | 496               | \$566,695       |
| 2016*        |                          | 15,628              | 1,302                      | 521               | \$595,030       |
| 2017*        |                          | 16,409              | 1,367                      | 547               | \$624,781       |
| 2018*        |                          | 17,230              | 1,436                      | 574               | \$656,020       |
| 2019*        |                          | 18,091              | 1,508                      | 603               | \$688,821       |
| 2020*        |                          | 18,996              | 1,583                      | 633               | \$723,262       |
| 2021*        |                          | 19,946              | 1,662                      | 665               | \$759,425       |
| 2022*        |                          | 20,943              | 1,745                      | 698               | \$797,397       |
| 2023*        |                          | 21,990              | 1,833                      | 733               | \$837,266       |

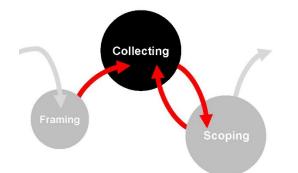




- Educate and engage
- Confirm alignment and consensus
- Easy to tabulate survey

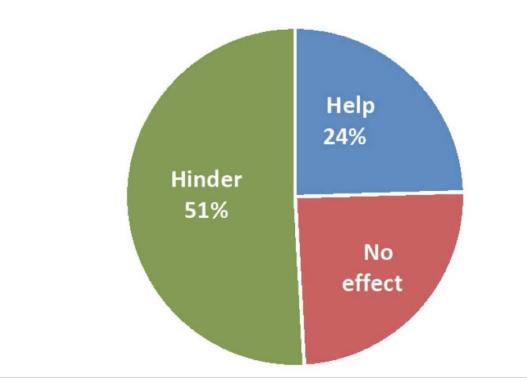
| Questions        | Торіс   |  |
|------------------|---|--|
| Nos. 1 through # | General attitudes   |  |
| Nos. # through # | Congregation personality and self-image                               |  |
| Nos. # through # | Worship space assessment: general preference<br>and size projections  |  |
| Nos. # through # | Worship space assessment: multi-use worship space qualities (if used) |  |
| Nos. # through # | Assessments of existing non-worship facilities                        |  |
| Nos. # through # | Future planning ideas and preferences                                 |  |
| Nos. # through # | Respondent characteristics (demographics)                             |  |
| No. #            | Open ended opinions   |  |



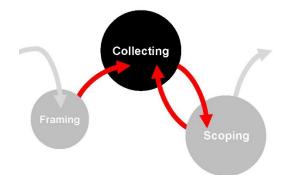




Would you say that the existing facilities *help*, have *no effect*, or *hinder* you in effecting your mission?





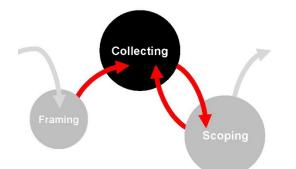




If your congregation were a piece of music, which of the following would you most want it to be?

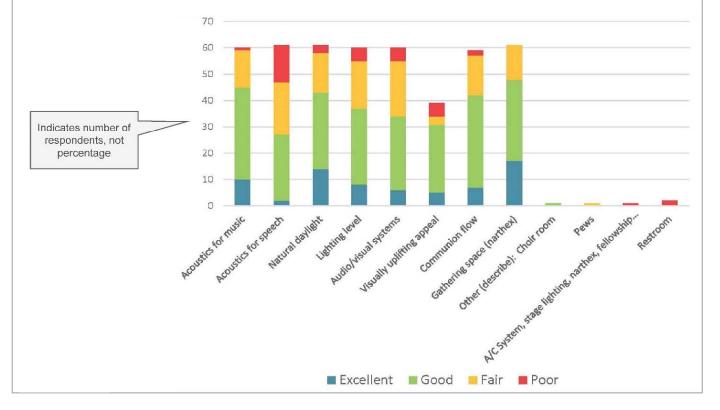




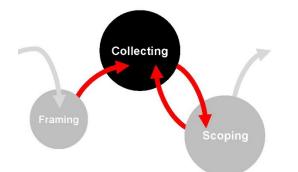




How would you assess the quality of your existing worship space with respect to each of the following?



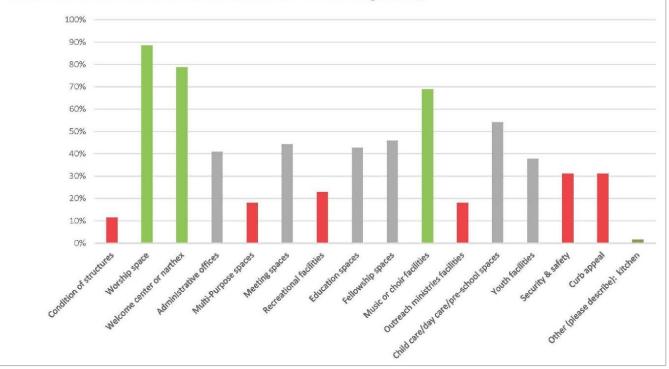


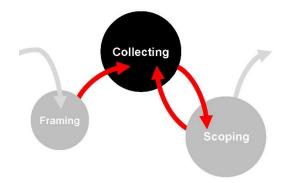




# In general, what is the adequacy of the following facilities at this time?

(Percentages indicate proportion of respondents who said that the named facilities are adequate)







# 35% 55%

Worshipful

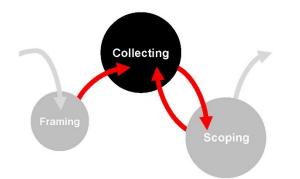


Fellowship

Which type of **Architectural** character would you prefer in a multi-use space that is used for worship?




Recreational



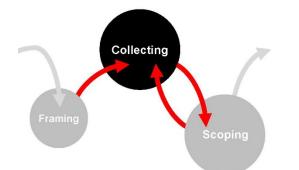




- Detailed information
- Caution: empire building
- Caution: tunnel vision





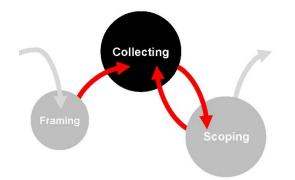


#### **Collecting: Ministries & Users**



| Ministry, Group or Committee | Section             | Sub-Section          |
|------------------------------|---------------------|----------------------|
|                              | Administration      | Maintenance & Site   |
|                              | Administration      | Church Offices       |
|                              | Administration      | Finance              |
|                              | Administration      | Stewardship          |
|                              | Worship             | Worship Space & Arts |
|                              | Worship             | Music & Choir        |
|                              | Worship             | Baptism              |
|                              | Worship             | Worship Ministers    |
|                              | Worship             | Lectors / Readers    |
|                              | Ministries          | (insert name)        |
|                              | Christian Education | Elementary CE        |
|                              | Christian Education | Youth CE             |
|                              | Christian Education | Youth Ministry       |
|                              | Christian Education | Adult CE             |
|                              | Christian Education | Pre-School or MDO    |
|                              | Fellowship          | Family Life          |
|                              | Fellowship          | Festival / Bazaar    |
|                              | Fellowship          | Men's/Women's F'ship |
|                              | Other               |                      |





### **Collecting: Ministries & Users**




WORSHIP

**WORSHIP SPACE & ART / ENVIRONMENT** 

The following items will serve as a guideline for the **WORSHIP SPACE COMMITTEE** to express their needs and ideas to the Building Study Committee and the Architect. Those interested in **ART AND THE ENVIRONMENT** should also participate in this committee's work.

#### <u>LIKES</u>

Name some things that you *like* about your current church structure or worship space:

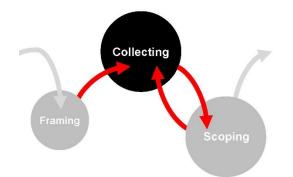


#### **WISHES**

Name some things that you wish were better about your current church or worship space:

| 1. |  |
|----|--|
| 2. |  |
| З. |  |





#### **Collecting:**

#### **Ministries & Users**



RELIGIOUS EDUCATION ELEMENTARY RELIGIOUS EDUCATION

#### NEEDS

1. Please fill in the following blanks with the number of classes that exist and the number required for each Elementary Religious Education age group in the future.

| AGE GROUP | NUMBER<br>OF<br>EXISTING<br>CLASSES | AVERAGE<br>ATTENDANCE<br>OF<br>EXISTING<br>CLASSES | NUMBER<br>OF<br>FUTURE<br>CLASSES | AVERAGE<br>ATTENDANCE<br>OF<br>FUTURE<br>CLASSES |
|-----------|-------------------------------------|--|-----------------------------------|--|
|           |                                     |  |                                   |  |
|           |                                     |  |                                   |  |
|           |                                     |  |                                   |  |
|           |                                     |  |                                   |  |
|           |                                     |  |                                   |  |

2. Should there be a Religious Education Work Room and Storage Room?



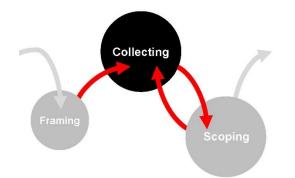
Which of the following items will be located or stored in these areas?

- Teaching Materials
- Costumes
- Copier
- Art Materials
- Other, Please Explain\_

- Toys Office Supplies
- Work Table

Desk





### **Collecting: Ministries & Users**



#### FELLOWSHIP

FAMILY LIFE MINISTRY

#### PARISH HALL CAPACITY

1. What seating capacity is needed to accommodate fellowship or social activities at the parish?

When seated at tables? \_\_\_\_\_ people.

When seated "auditorium" style? \_\_\_\_\_ people.

#### RECREATION ACTIVITIES

1. Should a gymnasium for indoor sports be provided in the Master Plan?

\_\_\_\_Yes \_\_\_\_No

- 2. Which of the following activities should be provided for in the gymnasium, if one is desired?
  - Basketball
  - Volleyball
  - Rollerblading
  - Weightlifting
  - Fitness Machines
  - Tennis
  - Table Sports

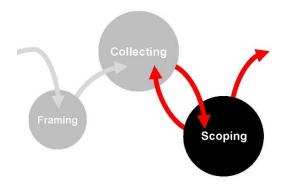
Other, please explain \_\_\_\_\_

#### **KITCHEN**

- 1. What do you think is the best method for serving food to 200+ people at your parish?
  - Cook on site
  - Pot Luck meals
  - Catering

Other, please explain: \_\_\_\_\_







# • Describe facilities needs:

Space (quantities) & character (qualities)

- Locations & relationships
- Highlight any outliers

# Fit of current facilities to needs?

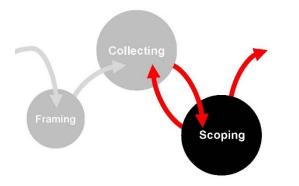
• Yes: what will it take to accommodate needs?

o No: how else to accommodate?

# • Deliverables:

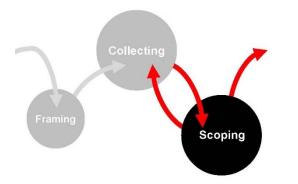
Summary description of needs

- Outline of possible outcomes to accommodate
- o Appendix





|            | HAVE NOW   | NEED NOW                          |              | FUTURE NEED                       |              |  |
|------------|------------|-----------------------------------|--------------|-----------------------------------|--------------|--|
| USE        | Floor Area | Description                       | Floor Area   | Description                       | Floor Area   | COMMENTS                               |
| FELLOWSHIP |            |                                   |              |                                   |              | used for Women's Circle and monthly    |
|            |            |                                   |              |                                   |              | Speaker Meetings; assume it can be     |
|            |            |                                   |              |                                   |              | used foir future Men's and Special     |
|            |            | Meeting room: 35 persons          | 700          | Meeting room: 35 persons          | 700          | Needs Ministries                       |
|            |            |                                   |              |                                   |              | Basement N building; Family Life       |
|            |            |                                   |              |                                   |              | request is for 100 seats, which this   |
|            |            |                                   |              |                                   |              | space can accommodate but it's a tight |
|            | 1,800      | Fellowship hall: 90 persons       | 1,800        | Fellowship hall: 90 persons       | 1,800        | squeeze                                |
|            |            |                                   |              |                                   |              | Basement N building; future allows     |
|            |            |                                   |              |                                   |              | conversion to commercial grade         |
|            | 750        | Kitchen & serving                 | 750          | Kitchen & serving                 | 1,200        | kitchen                                |
|            |            |                                   |              |                                   |              | at to ex                               |
|            | 300        | Storage: tables (8) & chairs (50) | 81           | Storage: tables (8) & chairs (50) | 300          | Basement N building                    |
|            |            | Storage: other                    | 64           | Storage: other                    | 64           |  |
|            | 640        | Meeting                           | 640          | Meeting                           | 640          | 2nd floor S building                   |
|            |            | Community programs (200           |              | Community programs (200           |              | will accommodate "now" needs as well   |
|            |            | persons)                          | 3,000        | persons)                          | 3,000        | as "future" needs; no stage            |
|            |            |                                   |              |                                   |              |  |
| Net SF     | 3,490      |                                   | 7,035        |                                   | 7,704        |  |
| Add-on     | <u>979</u> |                                   | <u>4,693</u> |                                   | <u>5,139</u> | 60% efficient (except Have Now)        |
| Gross SF   | 4,469      |                                   | 11,728       |                                   | 12,843       |  |

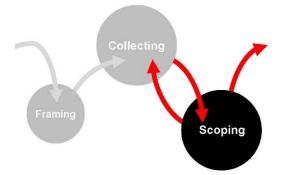




|                     | HAVE NOW   | NEED NOW    |            | FUTURE NEED |            |          |
|---------------------|------------|-------------|------------|-------------|------------|----------|
| USE                 | Floor Area | Description | Floor Area | Description | Floor Area | COMMENTS |
| TOTAL NSF           | 18,038     |             | 22,976     |             | 31,458     |          |
| Add-on (core & circ | 10,935     |             | 15,658     |             | 22,153     |          |
| TOTAL GSF           | 28,973     |             | 38,634     |             | 53,611     |          |

| 28,973 | 38,634                  | 53,611   |  |
|--------|-------------------------|--|--|
|        |                         |  |  |
| 6,223  | 3,984                   | 3,984  |  |
| 3,438  | 3,751                   | 3,751  |  |
| 5,203  | 5,492                   | 10,248   |  |
| 5,066  | 4,940                   | 9,260  |  |
| 4,469  | 11,728                  | 12,843   |  |
| 0      | 654                     | 2,169  |  |
| 4,574  | 8,086                   | 11,357   |  |
|        | 5,066<br>5,203<br>3,438 | 0         654           4,469         11,728           5,066         4,940           5,203         5,492           3,438         3,751 | 0         654         2,169           4,469         11,728         12,843           5,066         4,940         9,260           5,203         5,492         10,248           3,438         3,751         3,751 |

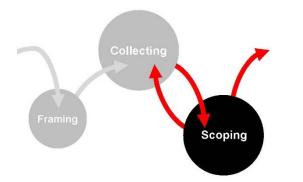






|     | PROJECT NAME<br>Site Coverage Analysis                         |                           |
|-----|--|---------------------------|
| сом | PONENT   | COVERAGE<br>(square feet) |
| в   | uildings   |                           |
| В   | uilding footprint (two-story building)                         | 54,205                    |
| E   | ntry canopy  | 1,250                     |
| M   | aintenance structure   | 1,000                     |
| В   | uilding footprint contingency (5%)                             | 2,823                     |
| в   | uildings Subtotal  | 59,278                    |
| s   | ite Development  |                           |
|     | rking & driveways (at 315 sf per space): 350 spaces            | 110,250                   |
| et  | tewalks  | 1,000                     |
| 35  | timated easements (no pipeline easements)                      | 0                         |
| 32  | ndscaping & setbacks @ 20% of total impermeable coverage       | 34,670                    |
|     | e footprint contingency (10%)                                  | 14,592                    |
| 15  | e Development Subtotal   | 160,512                   |
| 79  | timated Stormwater Detention (regional, none required on-site) | 0                         |
| 56  | num Required Site Size   | 219,790                   |
| 96  | acres:   | 5.05                      |
|     | al Site Size (acres)   | 7.350                     |
| _   | Jual Site Area for Future Use (acres)                          | 2.30                      |

| ltem   | Description                     | Construction | Owner Items | Soft Costs  | Total Budge |
|--|---------------------------------|--------------|-------------|-------------|-------------|
| Worship Spaces   | Worship: Renovate Sanctuary     | \$432,243    | \$28,745    | \$46,547    | \$507,535   |
|  | Worship: Sanctuary Addition     | \$1,106,280  | \$73,570    | \$119,131   | \$1,298,982 |
|  | Worship: Sanctuary extr repairs | \$52,500     | \$3,491     | \$5,654     | \$61,645    |
|  | Music & Choir Addition          | \$171,675    | \$11,416.82 | \$18,487.06 | \$201,579   |
|  | Contingency & Fundraiser        |              |             |             | \$351,856   |
|  | Subtotal                        |              |             |             | \$2,421,596 |
| North Building   | Renovation & Repurpose          | \$1,912,806  | \$127,206   | \$205,983   | \$2,245,996 |
| North Building   | Contingency & Fundraiser        |              |             |             | \$381,819   |
|  | Subtotal                        |              |             |             | \$2,627,815 |
| Worship Spaces<br>North Building<br>South Bullding<br>Site Development | Renovation & Repurpose          | \$2,011,401  | \$133,763   | \$216,601   | \$2,361,765 |
|  | Contingency & Fundraiser        |              |             |             | \$401,500   |
|  | Subtotal                        |              |             |             | \$2,763,265 |
| Site Development   | Sitework except Landscaping     | \$261,555    | \$17,394    | \$28,166    | \$307,115   |
| 10   | Contingency & Fundraiser        |              |             |             | \$52,210    |
|  | Subtotal                        |              |             |             | \$359,325   |
| TOTAL  |                                 |              |             |             | \$8,172,000 |



#### SUMMARY OF PROGRAM STATEMENT

#### Phase One Project:

#### Worship space:

- Church: A new 800 seat worship space will be provided, to be constructed on the site of the
  existing one, which will be demolished. Sacristy, ushers room, brides' room, cry room, art &
  environment and liturgy storage room, and other support facilities will be included. Modern
  facilities for A/V and sound systems will be incorporated.
  - Size: 12,000 square feet (gross floor area)
  - Initial Budget: \$4.55 million (includes construction, Owner-provided equipment, and soft costs)
- Narthex: Together with the new Church, the existing Narthex will be significantly expanded, to
  roughly double its existing size. Hospitality features will be included, and ancillary facilities
  (toilets, etc.) will be expanded to meet codes, and upgraded.
  - Size: 4,600 square feet (2,500 SF existing and 2,100 SF new)
  - Initial Budget: \$1.15 million (includes construction, Owner-provided equipment, and soft costs)
- Choir Rehearsal Space: As part of the new Church, a music ministry space will also be included, with direct connection to the new Church. Capacity for the choir rehearsal room will be 60 persons, with terraced seating. Acoustics will be designed to replicate the Church. Music and instrument storage, and a music minister's office are also included.
  - Size: 2,400 square feet
  - Initial Budget: \$750 thousand (includes construction, Owner-provided equipment, and soft costs)

#### Fellowship space:

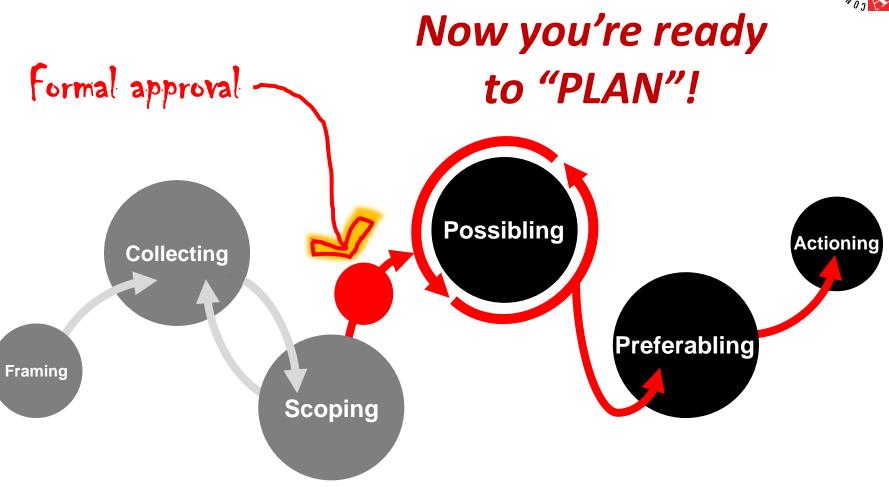
- Kitchen: The existing kitchen shall be expanded to provide adequate "commercial" food service facilities. This expansion will be accomplished either by adding on to the existing Family Life Center, or the existing Adult Meeting Room will be converted to kitchen usage. All new food service equipment will be aobtained.
  - Size: 1,700 square feet
  - Initial Budget: \$685 thousand (includes construction, Owner-provided equipment, and soft costs)

#### Youth space: no change to existing.

**Education space:** no change to existing at this time. While there are additional space needs at this time, they can be accommodated by using other existing facilities.








## Headline 1: *Purpose rules the Process*





Pope Benedict XVI



Jean Piaget

# Headline 2: *People wanna see pictures!*



1,140

1,140

| Space & Description       | Name           | Have<br>Now<br>(NSF) | Unit   | Qty  | Size<br>Each<br>(NSF) | Subtotal<br>Size<br>(NSF) | Total<br>Size<br>(GSF) | Cubicle<br>or<br>Office? |   | Public<br>Desk? | Adjacencies     | Location | Comments | Have<br>Now | Need<br>Now | Change |
|---------------------------|----------------|----------------------|--------|------|-----------------------|---------------------------|------------------------|--------------------------|---|-----------------|-----------------|----------|----------|-------------|-------------|--------|
| A Executive Team          |                |                      |        |      |                       |                           |                        |                          |   |                 |                 |          |          |             |             |        |
| 8 CEO office              | Steve G        | 247                  | ea     | 1    | 247                   | 247                       |                        | 0                        |   |                 | near Lobby      | W1       |          |             |             |        |
| CEO connected conference  | ence room      | 190                  | person | 15   | 25                    | 375                       |                        | 0                        |   |                 |                 | W1       |          |             |             |        |
| CEO break and toilet      |                | 124                  | allw   | 1    | 124                   | 124                       |                        |                          |   |                 |                 | W1       |          |             |             |        |
| 9 Administrative Assistan | nt Elizabeth G | 147                  | ea     | 1    | 147                   | 147                       |                        | 0                        |   |                 | CEO             | W1       |          |             |             |        |
| 27 VP CAO                 | Julirey V      | 200                  | ea     | 1    | 200                   | 200                       |                        | 0                        | Y |                 |                 | E1       |          |             |             |        |
| 28 VP CFO                 | Pam M          | 200                  | ea     | 1    | 200                   | 200                       |                        | 0                        | Y |                 | Accounting      | E1       |          |             |             |        |
| 17 VP COO office          | Tom R          | 212                  | ea     | 1    | 225                   | 225                       |                        | 0                        | Y |                 |                 | EE       |          |             |             |        |
| COO private toilet        |                |                      | ea     | 1    | 40                    | 40                        |                        |                          |   |                 |                 | EE       |          |             |             |        |
| 16 VP Lending             | John M         | 168                  | ea     | 1    | 180                   | 180                       |                        | 0                        | Y |                 | Central Lending | EE       |          |             |             |        |
| 7 VP Member Relations     | Susie H        | 156                  | ea     | 1    | 156                   | 156                       |                        | 0                        | Y |                 |                 | W1       |          |             |             |        |
| VP spare                  |                |                      |        | 1    | 180                   | 180                       |                        | 0                        | Y |                 | MSCR            | EE       |          |             |             |        |
|                           |                |                      |        |      |                       | 0                         |                        |                          |   |                 |                 |          |          |             |             |        |
|                           |                |                      |        |      |                       | 0                         |                        |                          |   |                 |                 |          |          | 2,629       | 3,317       | 688    |
|                           |                |                      |        |      |                       |                           |                        | a                        |   |                 |                 |          |          |             |             | 269    |
| B Accounting              |                | - 1985 - 1           |        |      |                       |                           |                        | a - 18                   |   |                 |                 |          |          | 112         |             |        |
| 37 Accounting supervisor  | Beatrice D     | 135                  | ea     | 1    | 135                   | 135                       |                        | 0                        |   |                 |                 | E1       |          |             |             |        |
| 38 Accounting             | Jose C         | 78                   | ea     | 1    | 78                    | 78                        |                        | С                        |   |                 |                 | E1       |          |             |             |        |
| 39 Accounting             | Kristen W      | 78                   | ea     | 1    | 78                    | 78                        |                        | C                        |   |                 |                 | E1       |          |             |             |        |
| 40 Accounting             | Maria R        | 78                   | ea     | 1    | 78                    | 78                        |                        | с                        |   |                 |                 | E1       |          |             |             |        |
| 41 Accounting             | Theresa C      | 78                   | ea     | 1    | 78                    | 78                        |                        | С                        |   |                 |                 | E1       |          |             |             |        |
| 42 Accounting             | Victoria B     | 78                   | ea     | 1    | 78                    | 78                        |                        | С                        |   |                 |                 | E1       |          |             |             |        |
|                           | Alt INS        | -                    | 335%   | 1997 | 113171                | 2.244                     |                        | 0                        |   |                 |                 | E1       |          |             |             |        |
|                           |                |                      |        |      |                       |                           |                        |                          | _ |                 |                 |          |          | _           |             |        |



## Google **Ed Tufte**

# Headline 3: *Planning changes the Program*





LOUCATION CATION

This concludes The American Institute of Architects Continuing Education System course.

At this time, the course participants are free to ask questions.

Turner Duran Architects

TurnerDuran architects Contact Information: Greg Turner (281) 497-1040 greg@turnerduran.com

Conference for Catholic Facility Management ("CCFM")



Contact Information: Andrew Guljas (317) 525-7176